

A 3D printed encasing for the NanoVNA V2


Matthias, DD1US, June 24th 2020, rev 1.0

Looking for an encasing for my NanoVNA V2 I found a nice design on Thiniverse. It is printed from plastics and thus does not provide any shielding but as the critical parts of the PCB are shielded with tin-plated covers this should not be a problem. Here is the link to the design data:


https://www.thingiverse.com/thing:4285813








A friend printed the encasing for me and it fits really well:









In the pictures you can also see the "Connector Savers" which are SMAm-SMAf adapters which protect the original SMA jacks of the NanoVNA V2. Once they are worn out, they can be simply replaced.

I also replaced the original foil on the screen which you can see on the pictures with a stronger screen protector foils as it is widely used for cellphones.

Questions and remarks are always welcome. Please send them to my Email address give below.

Kind regards

Matthias DD1US

dd1us@amsat.org

www.dd1us.de